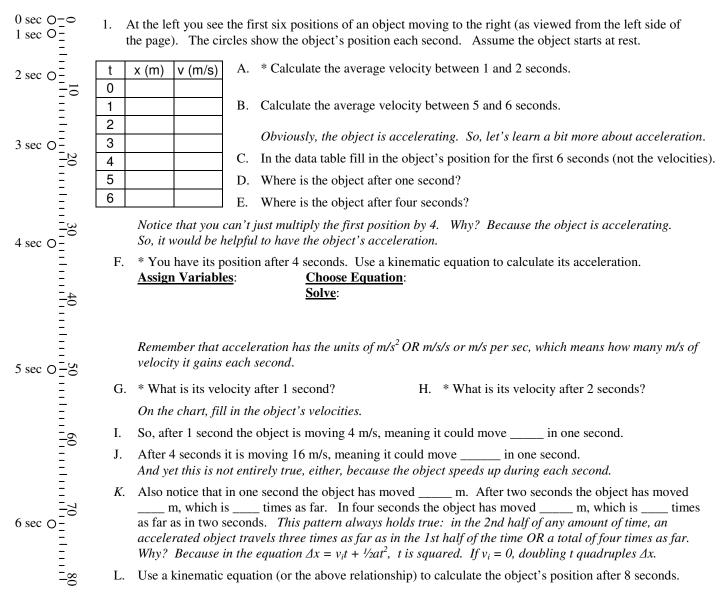
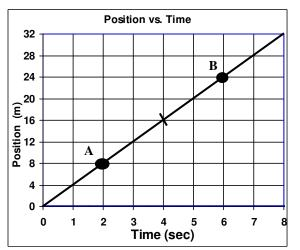
PreAP Linear Motion 9

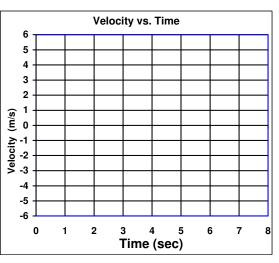


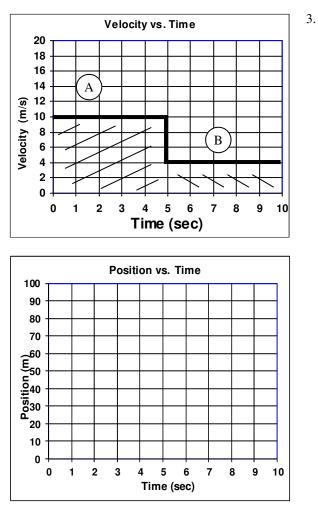
Remember you HAVE TO use a kinematic equation when there is an acceleration. ALWAYS!

2. Let's once again transfer the position vs time graph at the left to the velocity vs. time graph on the right.



- A. Using $m = \Delta y / \Delta x$, calculate the slope of segment A:
- B. Find the slope of segment B:
- C. Put these speeds on the velocity graph and connect them with a thick line.





- 3. Let's learn about transferring graphs backwards.
 - A. For segment A, calculate how far the object must have travelled in the first 5 seconds. (*You have speed.*)
 - B. Calculate the area of the shaded rectangle under line (L×W)

Hmmmm. So, area = displacement.C. * Find the displacement of the object during line segment B's time (*you now have 2 ways*).

You just calculated the displacement (distance travelled), but you have no information as for where it started (5m to 10m is the same displacement as 20 m to 25 m). So let's make our lives easier and assume it started at 0m.

D. Transfer the information you just calculated to the position graph, starting at the origin.

1B) Use $\Delta x = v_i t + \frac{1}{2}at^2$. And only the t is squared. 1C) 42.2 m/s² (wow!)

- 1G) 4 m/s 1H) 8 m/s which is 4m/s times 2 seconds. (gains 4 m/s every second)
- 2A) 10mi/1hr = 10 mph. If speed stays constant, his instantaneous speed (what he sees on his speedometer stays at 10 mph.
- 2D) he returned home, so displacement is 0.
- 3C) 4m/s for 5 sec = 20 m