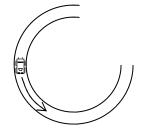
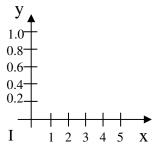
PreAP Energy 10

- 1. A 200 W motor acts on a 30 N object for 6 seconds.
 - A. *What is the mass of the object?
 - B. *Using the equation for power, calculate the work done.
 - C. If the object begins at rest, how fast is the object moving afterwards?
- 2. A. * A motor can produce 100W. How high can it lift a 15 kg object in 2 minutes?
 - B. If the motor was more powerful how would the above problem change?
- 3. A 1200 kg car is driving 15 m/s around a curve that has a 65 m radius.
 - A. * Calculate the centripetal acceleration of the car.
 - B. What force provides this acceleration?
 - C. * What is the direction of this force?
 - D. * What is the direction of its velocity?
 - E. What is the angle between the force and velocity?
 - F. If the force is 250N calculate the work it does in 10 m.

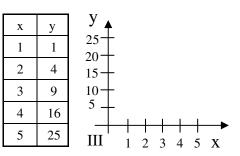


- G. So, why does the moon not fall into the earth?
- 4. Use the different energy equations to answer the following proportionality questions.
 - A. * If you triple the mass of an object, but how much does its gravitational potential energy change?
 - B. * If you double the velocity of an object, by how much does the potential energy change?
 - C. If you compress a spring half as far, but how much does the potential elastic energy change?
 - D. If you double the spring constant, by how much does the potential elastic energy change?
 - E. If an object gains the same amount of potential energy in half the time, by how much did the power change?

X	у	У
1	1	1.0
2	0.5	0.8
3	0.333	0.4
4	0.25	0.2
5	0.2	I



X	у	У
1	2	10+
2	4	6 +
3	6	4 + 2 +
4	8	²
5	10	II 1 2 3 4 5 X



Function:

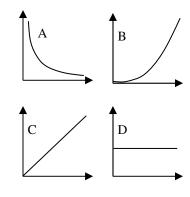
Function:

Function:

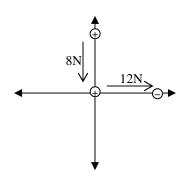
- 5. Graph the data tables on the given graphs. Notice the shapes.
- 6. * Given the following possible functions: y = mx + b; y = x²; y = 1/x; y = √x

 Look at the data tables and decide which function is which. It is can be as simple as figuring out how you get the y-values from the x-values. Write the given functions under the correct table/graph.

PreAP Energy 10—p2

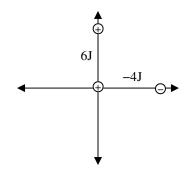


- 7. Which graph shows the following?
 - A. ____* Kinetic energy vs. velocity.
 - B. _____Gravitational potential energy vs. mass.
 - C. _____Elastic potential energy vs. spring constant.
 - D. ____Power vs. Time
 - E. ____* Kinetic energy vs. time
 - F. _____ Elastic potential energy vs. displacement.
 - G. _____Gravitational potential energy vs. height
 - H. _____Work vs. force.



Getting ahead with scalars vs. vectors...

- 8. Three charges are aligned as shown at the left. The + charge at the origin is movable, but the others are fixed. Notice that the charge at the origin is repelled by the other + charge and attracted by the charge.
 - A. Use an arrow to show the net force acting on the movable charge.
 - B. Knowing that forces are vectors, calculate the net force on the charge at the origin (give both magnitude and direction).



- 9. The same configuration is shown, but this time with the potential energies given
 - A. What is conspicuously missing on this diagram?
 - B. Why?
 - C. * Calculate the total energy of the charge at the origin.

Why is one energy positive and the other negative? To bring the + charge to the origin from infinity would require + work, like compressing a spring, since the two +'s repel each other. If released the + charge at the origin would fly off. Since it would gain KE, it must have PE. To move the + charge from infinity toward the - charge would require - work, since it WANTS to move closer: it is attracted, so you would have to hold back the - charge, reducing the amount of KE it could have. OR your force would be away from the - charge (holding it back) and the displacement is toward the - charge. Since F and d are in opposite direction: negative work. OR won't it have more PE far from the - charge than close up? If released from infinity it would have a longer distance to accelerate, so it has LESS possible KE here (so less PE) than if released from infinity.

- 1A) Isn't Newtons weight and weight = mg?
- 1B) P = W/t, so W = Pt OR P = [J/s] so [J] = [Watts sec] = 1200 J.

- 2A) 80 m
- 3A) remember that centripetal acc = v^2/r
- 3C) toward center
- 3D) forward (tangential)
- 4A) Since PE = mgh, if m triples, PE triples (no powers, etc)
- 4B) no v in mgh

- 6) Graph 1 is 1/x;
- 7A) graph B, since v is squared
- 7E) graph D, since there is no time in KE.